# **ACTIVAR**

# **Local Equity**

# March, 2024



Passive Equity Fund which tracks the S&P/BMV IPC Index, the main index of the BMV (Mexican Stock Exchange).

### WHY INVEST IN OUR FUND?

**FUND'S DESCRIPTION** 



- 1. Passive Equity Fund which tracks the S&P/BMV IPC Index.
- 2. The Mexican Stock Exchange is the second most important market in Latin American region.
- 3. Latin American Markets belong to Emerging Markets category and for this reason are elegible for Global Portfolios allocation.

#### Actinver Management Equity - S&P/BMV IPC Indexed **KEY INFORMATION** (496.6 mp) **Share Class ID Price Vendor** 52\_ACTIVAR\_B MXP001301102 **ISIN** Term Long-Term Rating N/A Individual, Legal Entity, Non Investor Taxable Every business day Buy Sell Daily **Settlement Date** 48 hrs. 553.75 AUM's (mp)

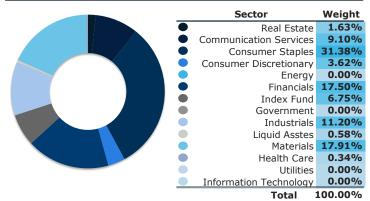
#### **ACTINVER FUNDS**

9	LOCAL EQUITY				GLOBAL EQUITY										
Ľ		LOCAL NEARSHORING			GLOBAL					TEMATIK					
	ACTIVAR	ACTICRE	MAYA	ACTIED	ACTI500	ACTIRVT	ESFERA	ACTGLCS	OPORT1	TEMATIK	DIGITAL	ROBOTIK	ECOFUND	SALUD	
	- Ac	tive Management	·····	•		Ac	tive Manageme	ent	+						

### TOP 10 HOLDINGS<sup>1</sup>

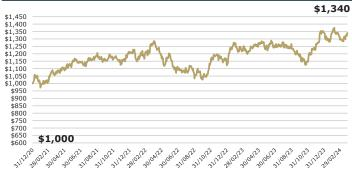
ID Price Vendor	Issuer	Sector	Weight
1_GFNORTE_O	Grupo Financiero Banort	Financial	10.95%
1_FEMSA_UBD	Fomento Economico Mexic	Consumer	9.93%
1_WALMEX_*	Wal-Mart de Mexico SAB	Consumer	8.73%
1_GMEXICO_B	Grupo Mexico SAB de CV	Materials	8.18%
1_AMX_B	America Movil SAB de CV	Communica	8.02%
1B_NAFTRAC_ISHR	SiShares NAFTRAC ISHRS	Funds	6.75%
1_CEMEX_CPO	Cemex SAB de CV	Materials	6.63%
1_BIMBO_A	Grupo Bimbo SAB de CV	Consumer	3.54%
1_GAP_B	Grupo Aeroportuario del	Industria	3.25%
1_ASUR_B	Grupo Aeroportuario del	Industria	2.98%
		Total	68.96%

# SECTOR BREAKDOWN<sup>1</sup>

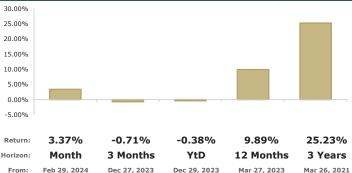


-"Liquid Assets" includes 1-day government repo and/or deposit accounts in MXN, USD and/or EUR.

# **GROWTH OF HYPOTHETICAL** \$1,000.00 MXN<sup>2</sup>



# **CURRENT RETURNS AS OF** MAR 27, 2024; IN MXN, ABSOLUTE<sup>3</sup>



## CALENDAR RETURNS; IN MXN, ABSOLUTE<sup>3</sup>

Share Class B	Jan	Feb	Mar	Apr	May	Jun	Jul	Aug	Sep	Oct	Nov	Dec	YEAR
2024	-0.11%	-3.52%	3.37%										-0.38%
2023	12.45%	-3.33%	1.93%	2.39%	-3.94%	1.90%	2.51%	-3.37%	-4.11%	-3.17%	10.52%	6.22%	19.91%
2022	-3.73%	3.86%	5.95%	-8.98%	1.66%	-8.18%	1.18%	-6.38%	-0.79%	11.80%	3.86%	-5.82%	-7.50%
2021	-2.74%	3.70%	5.78%	1.95%	6.28%	-1.20%	1.18%	4.40%	-3.56%	-0.14%	-2.58%	7.15%	21.28%

# **Actinver**

#### **Asset** Management

Acostúmbrate a ganar más® For more information, please visit: https://www.actinver.com/fondos https://www.actinver.com/activar

#### Call Center (CAT) +52 55-1103-6699

Where to buy:

- Online Banking (e-Actinver)
- Online Broker (Bursanet) • Actinver Brokerage Firm/Bank
- Before investing please:

Consider the investment objectives, risks, charges and expenses of the fund or annuity and its investment options. Contact Actinver for a free prospectus and, if available, summary prospectus containing this information. Read it carefully.

1. All data based on holdings as of Mar 27, 2024.
2. The chart reflects a hypothetical \$1,000 MXN investment (management and local taxes deducted, assumes reinvestment of dividends, coupons and/or capital gains calculated) calculated as of Mar 27, 2024.
3. Equity Funds' absolute returns in MXN (management and local taxes deducted according to the share class) as of Mar 27, 2024.
3. Equity Funds' absolute returns in MXN (management and local taxes deducted according to the share class) as of Mar 27, 2024.
3. Equity Funds' absolute returns in MXN (management and local taxes deducted according to the share class) as of Mar 27, 2024.
3. Equity Funds' absolute returns in MXN (management and local taxes deducted according to the share class) as of Mar 27, 2024.
3. Equity Funds' absolute returns in MXN (management and local taxes deducted, assumes reinvestment of dividends, coupons and/or capital gains calculated) calculated as of Mar 27, 2024.
3. Equity Funds' absolute returns in MXN (management and local taxes deducted, assumes reinvestment of dividends, coupons and/or capital gains calculated) calculated as of Mar 27, 2024.
3. Equity Funds' absolute returns in MXN (management and local taxes deducted, assumes reinvestment of dividends, coupons and/or capital gains calculated) calculated as of Mar 27, 2024.
3. Equity Funds' absolute returns in MXN (management and local taxes deducted, assumes reinvestment of dividends, coupons and/or capital gains calculated) calculated as of Mar 27, 2024.
3. Equity Funds' absolute returns in MXN (management and local taxes deducted, assumes reinvestment of dividends, coupons and/or capital gains calculated) calculated as of Mar 27, 2024.
3. Equity Funds' absolute returns in MXN (management and local taxes deducted, assumes reinvestment of dividends, coupons and/or capital gains calculated) as of MX (management and local taxes deducted, assumes reinvestment of dividends, coupons and or capital gains calculated as of MX (management and local taxes) as of MX (management and local taxe